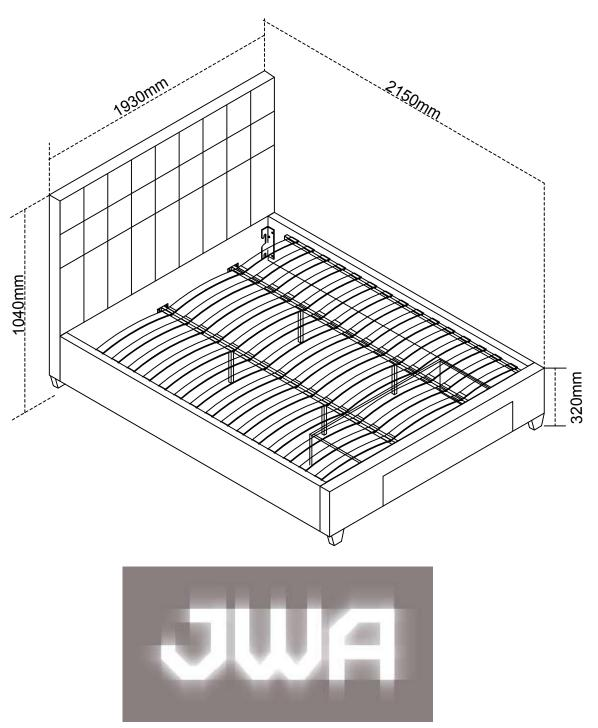
ASSEMBLY INSTRUCTION

SOUTHAMPTON KING BED ITEM CODE: 82259/81669

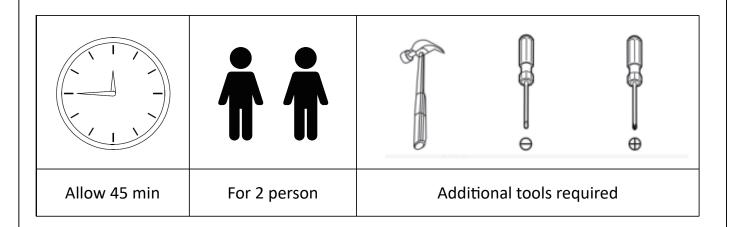


Imported by JWA Furniture Pty Ltd, Qld, Brisbane Australia. For any assistance with assembly or for missing parts please refer to your receipt

PRE-ASSEMBLY PREPARATION

Before you start:

- 1. Choose a clean, level, spacious assembly area. Avoid hard surfaces that may damage the product
- 2. Take care when lifting. Product should be assembled as near as possible to the point of use
- 3. Ensure that you have all required contents for complete assembly
- 4. Always read the assembly instructions carefully before beginning assembly.
- 5. Keep all hardware parts and packaging out of reach of small children.
- 6. Do not over tighten the screws and bolts as this may damage the threads

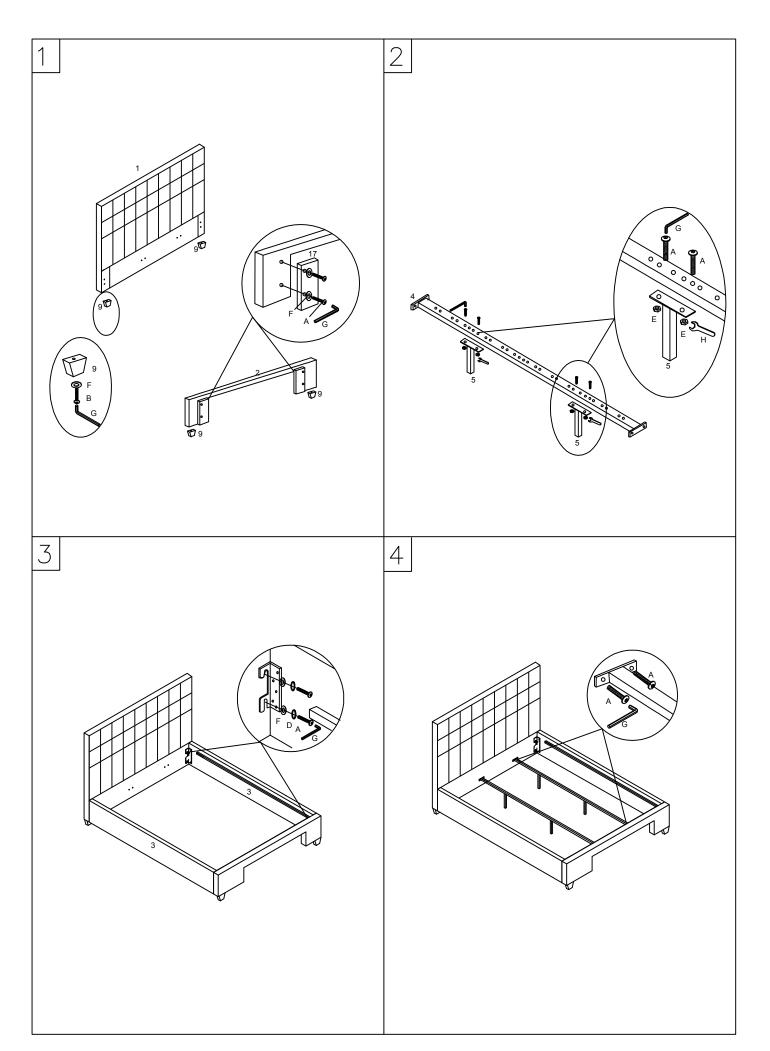


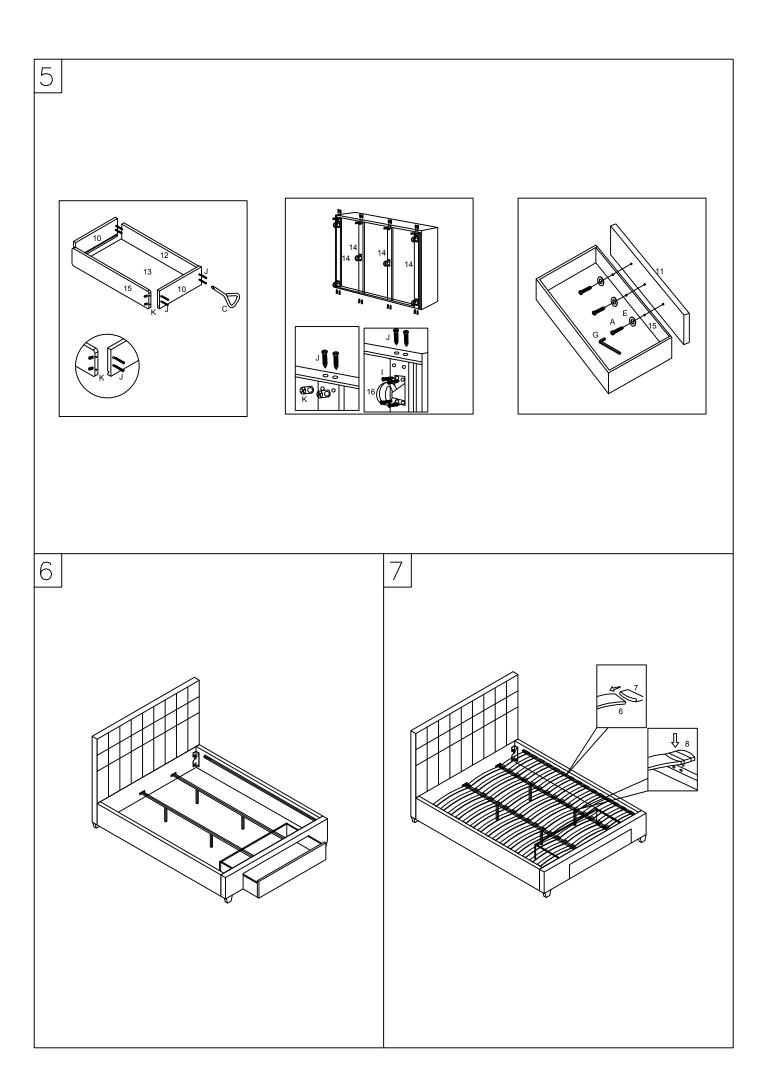
PART LIST

1.Headboard 1pc	2.Footboard 1pc	3.Side Rail*2pcs	4.Metal Bar 2pcs	5.Support Leg *4pcs	6.Slats*45pcs
			 		
7.Single Plastic Cap *30pcs	8.Double Plastic Cap *30pcs	9.Leg*4pcs	10.PANEL*2pcs	11.FRONT-PANEL* 1pc	12.PANEL*1pc
13.BOTTOM*1pc	14.BOTTOM SUPPORT*4pcs	15.PANEL*1pc	16.WHEEL*6pcs	17.*2pcs	

HARDWARE LIST

HANDWANE LIST					
(A)Bolt M8*35mm*31pcs	(B)Bolt M8*50mm*4pcs	(C) *1pc			
(D)Spring Washer*8pcs	(E)Nut M8*8pcs	(F)Flat Washer *19pcs			
(G)Allen Key M5*1pc	(H)Spanner *1pc	(I)TAPPING SCREW M4*13mm *24pcs			
	5				
(J)TAPPING SCREW M4*40mm *24pcs	(K) *24pcs				
EMMINIMA	8 9				





Product Name: SOUTHAMPTON KING BED

Item Code: 82259/81669

PRODUCT CARE

REGULAR CARE:

- Protect from direct sunlight
- Vacuum regularly using low suction
- Rotate reversible cushions regularly
- Avoid exposure to new clothing, cushions or throws as this may lead to dye transfer and permanent staining

CLEANING:

- Do not remove cushion covers for separate cleaning even though they may have zippers
- Do not wash, Do not dry clean, Do not shampoo clean
- Clean only with hot water extraction machine. Professional cleaning recommended
- Do not use dishwashing liquid or laundry detergent. Use only upholstery detergents
- Do not wet filling
- Dry in shade away from direct heat and sunlight
- Allow to dry thoroughly before re-use

SPOT CLEANING:

- Do not rub
- Do not spot clean with any solvent
- Treat spills and stains as soon as possible
- Gently scrape off any soil or blot any liquid from the surface of the fabric before applying cleaner
- Apply proprietary cleaning agents strictly according to instructions to remove the residue of the spill
- Do not saturate the fabric or interior with water or other cleaning liquids

WARNING:

- Apply only water-based soil resist (fabric protection) treatments. Do not use aerosol products
- * PILLING IS NOT A FABRIC DEFECT OR FAULT AND IS NOT COVERED BY WARRANTY
- * PILLING IS A NORMAL OCCURRENCE CAUSED BY WEAR AND TEAR AND DOES NOT AFFECT THE DURABILITY OR FUNCTIONALITY OF THE FABRIC AND IS EASILY REMOVED

Made In: China
Imported By:
JWA Furniture Pty Ltd
Brisbane, Qld, Australia

Item Code: 82259/81669

Product Name: SOUTHAMPTON KING BED